

## This is the main car screen for OK Car.

It is default screen a new user will see.

Users will see a list of cars in their area as a visual grid.

Tapping on a car goes to a detail page for the

A tab bar at the bottom allows navigation to other areas of the app:

**Sell you Car**: For listing your own car for sale (account required)

Cars: This current screen

Settings: Account and other settings

An interesting animation as the car list scrolls would be nice to have.

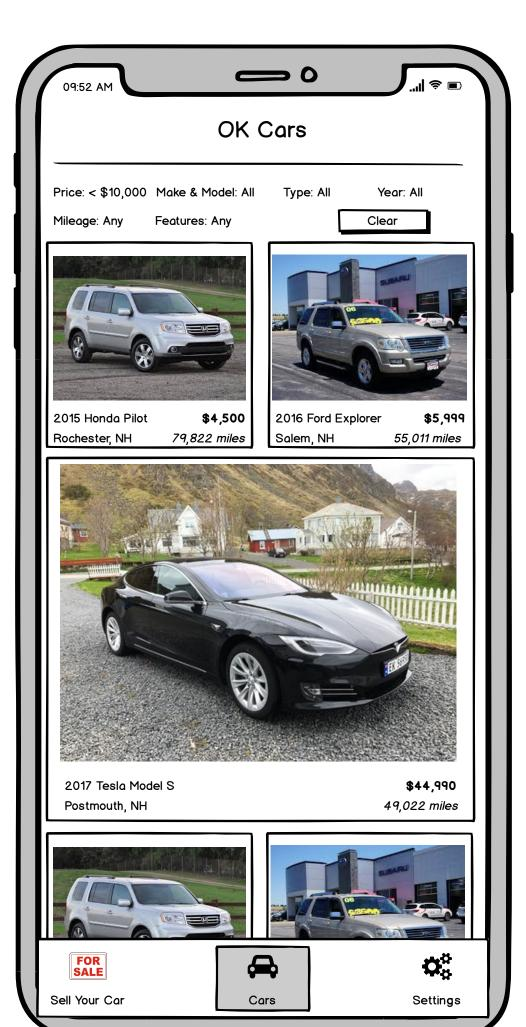
09:52 AM **OK Cars** Price: All Make & Model: All Type: All Year: All Mileage: Any Features: Any Clear \$4,500 \$5,999 2015 Honda Pilot 2016 Ford Explorer 79,822 miles Rochester, NH Salem, NH 55,011 miles \$44,990 2017 Tesla Model S Filter by price < Less Than > Greater Than Filter

This shows filtering the listing of cars for sale.

The user can filter by various criteria:

- · Price
- · Make and Model
- · Vehicle Type
- Year
- Mileage
- · Features

These need to be flushed out in more specific detail



## This is a filtered list screen

After the user chooses a filter, like price in this example, it is shown above the list.

The user can clear all filters to return to the full list.

One challenge we have with this design is the screen space available on a mobile app. That's a lot of filtering details to show and we don't want it to take up the whole screen. A solution is TBD.

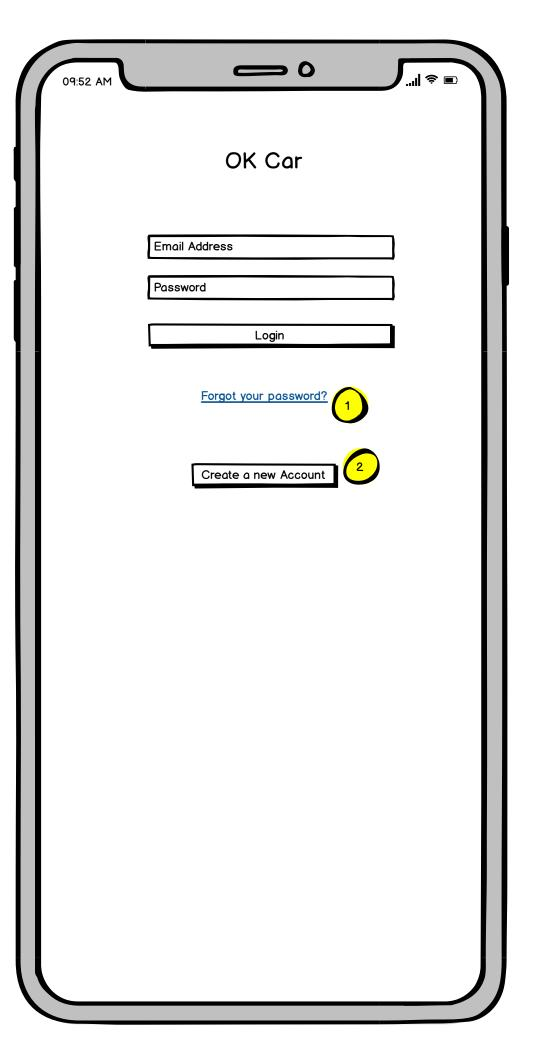


## This is the car detail screen for OK Car.

It will show the car details and the image gallery for the car. Tapping on an image will show it full screen.

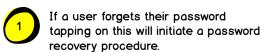
Report issues will flag the listing for review.

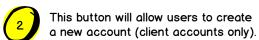
In this version (without any user to user chatting) users will have to post contact information inside the text of their listing.




This is the sign in screen. To access some functions the user will need to register.

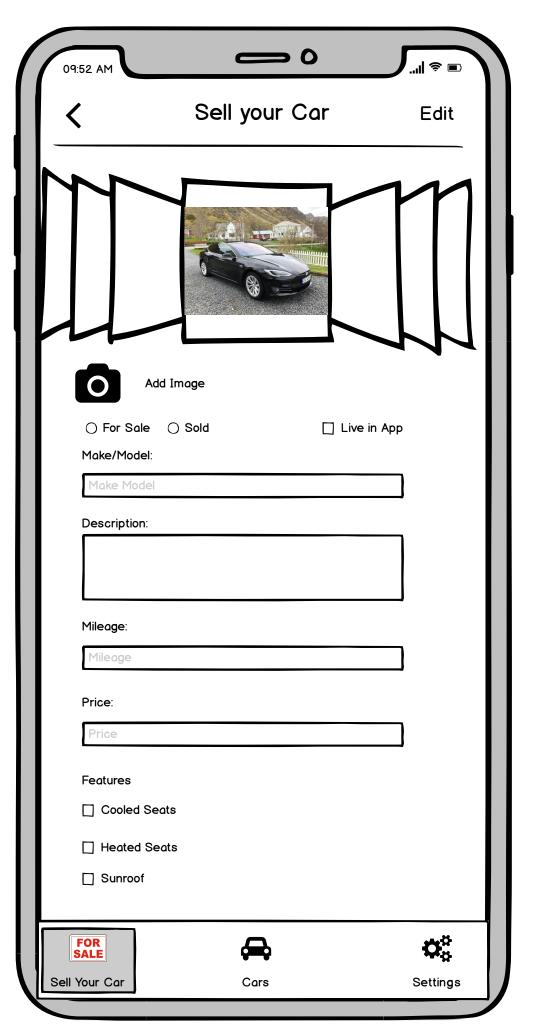
Users can login by providing an email and password.








This is the create account screen for new users.



This is the add a car screen for OK Car.

An account is required to reach this screen.

When edit is chosen, "Save" replaces edit.



This is the settings screen for OK  $\mbox{\sc Car.}$ 

© Copyright 2020 James D. Terry